

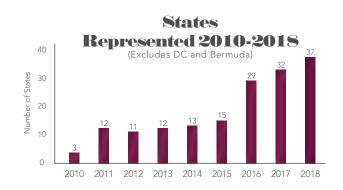
www.kansascfs.org/annual-conference.cfm

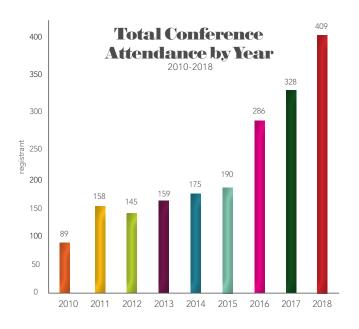
2018 Conference Statistics

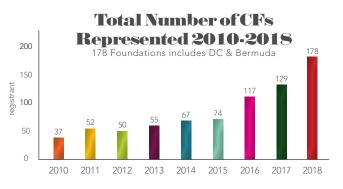
2018 States Represented



Maroon – states represented at the 2018 Conference







Foundation Assets 2018 178 Foundations includes DC & Bermuda

50 | 50 | \$1 M | \$1 - \$9 M | \$10 - \$49 M | \$50 - \$50 M | \$100 - \$500 M | \$25 - \$90 M | \$100 - \$500 M | \$100 -

CF Positions Represented

